

Veena S Raleigh Senior Fellow



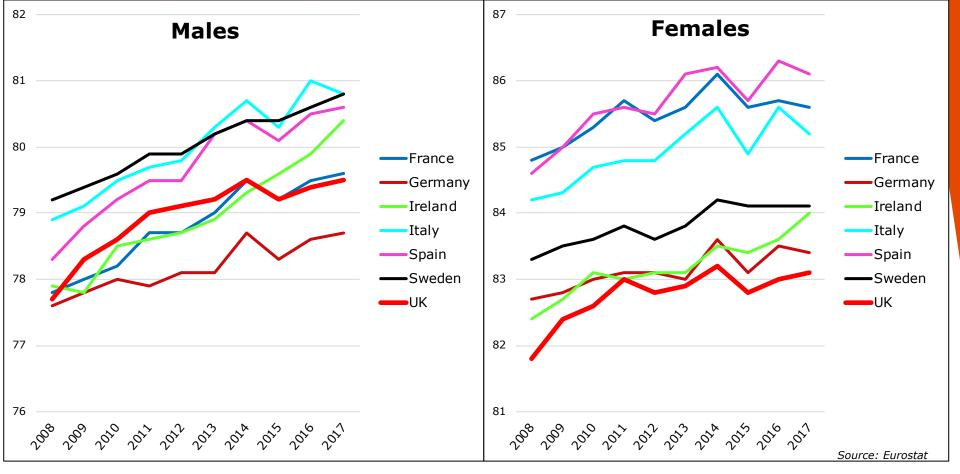
### Rationale for a diagnostic approach

- Financial constraints on public services unlikely to ease in foreseeable future
- Imperative for resources to be targeted effectively
- Requires an evidence-based approach to addressing the causes
- Epidemiological analyses provide insights into causes of excess deaths and population groups affected
- Findings can help identify causative pathways and priority areas for intervention
- Need to also look beyond, at what's driving similar trends in Europe and other high-income countries

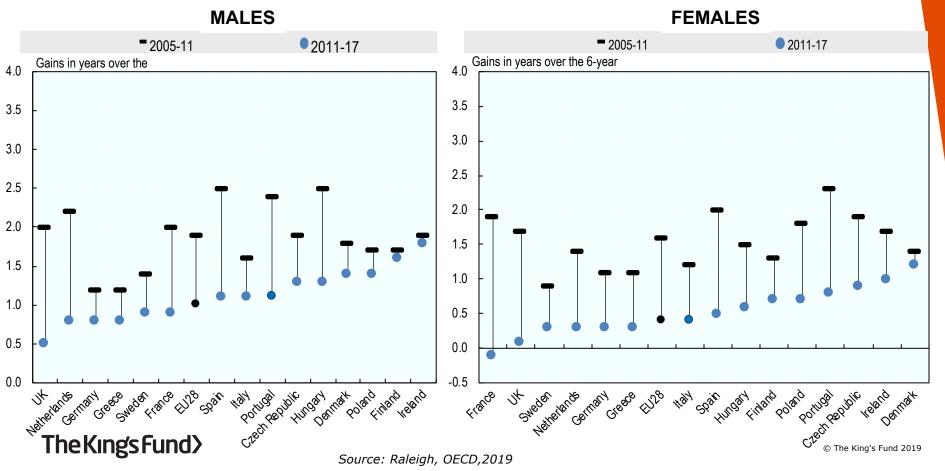
# Some pointers from PHE, ONS and other analyses

- Widening inequalities: slowdown impacting most on deprived areas
- Mortality at ages 50-89 had the greatest effect on slowdown
- Slowdown in CVD mortality improvement made a major contribution
- Winter mortality peaks and flu / respiratory disease contributed to erratic changes in some years and slowdown in improvement
- "Epidemiological transition" multiple condition-specific and possibly cohortbased components, inc changing exposure to risk factors (Steel et al, Lancet 2018)
- But that's not all rising mortality from accidental poisoning among younger adults, largely drug-related
- Improvements slowing across many geographies, ages, causes of death

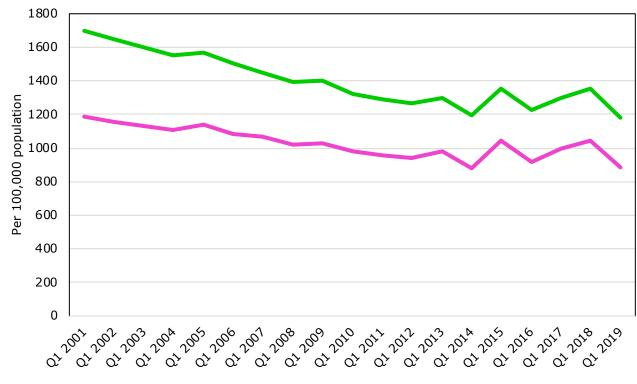
# Life expectancy at birth: selected EU countries



#### Change in life expectancy at birth: selected EU countries



# **ASMRs for Q1: 2001-2019, England**



- 2019 Q1 rates lowest since 2001 except for 2014.
- Erratic trends since 2011
- Peaks/troughs since 2011 coincide with flu / cold patterns reported by PHE, EuroMOMO
- Similar patterns seen across Europe

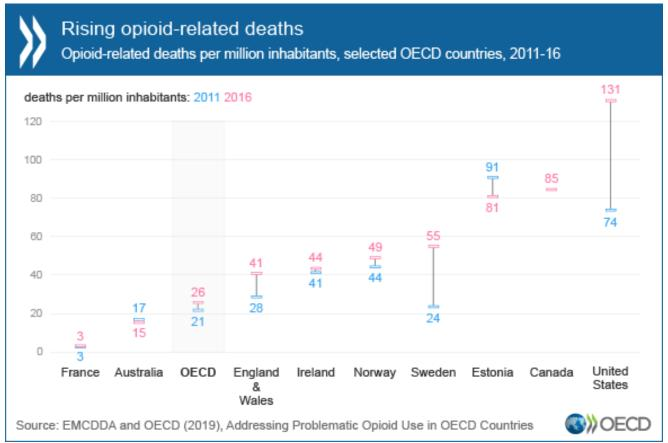
Males — Females

The Kings Fund>

Source: ONS

© The King's Fund 2019

## What's driving the opioid crisis in disparate countries?



### **CVD** mortality

- Greater improvement than in many comparator countries (GBD), but......
- Despite significant falls, CVD remains the leading cause of death in males and second leading cause in females
- Significant contributor to inequalities in life expectancy
- What's driving the slowdown in CVD mortality improvements?
- Evidence of potential for primary & secondary prevention (GBD, ONS, PHE)
- Slowdown seen across many European countries
- King's Fund / OECD initiative: CVD mortality workshop, Paris Nov 2019

#### **Conclusions**

- Background context: UK compares poorly with European peers for spending on health and social care
- Given enduring constraints on public finances, policies for improving life expectancy should be targeted and evidence-driven
- Evidence suggests several factors at play: UK-specific and pan-European
- Ways forward:
  - targeted responsive interventions based on the evidence to date
  - better understanding of underlying drivers in UK and beyond
- We don't have all the answers, better understanding requires:
  - further investigations & analyses of secondary causes of death, linked datasets
  - international dialogue and collaboration



# Thank you