Infrastructure in Latin America: from the investment gap to spending efficiency

Hosted by LSE LACC and LSE Latin America Alumni

Associations

22th October 2020

Patricia Pella

Where do we stand?

TABLE ES1: Latin America invests the least in infrastructure among developing regions

(public and private infrastructure investments, latest year available)

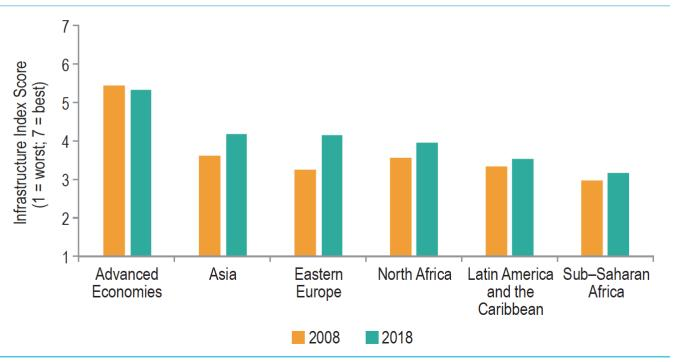
Region	Percentage of GDP
East Asia and the Pacific	7.7
Central Asia	4.0
Latin America and the Caribbean	2.8
Middle East and North Africa	6.9
South Asia	5.0
Sub-Saharan Africa	1.9

Source: http://Infralatam.info; ADB 2017; own estimates.
Note: No data was available for Eastern Europe. Applying these shares to 2014
GDP figures suggests Latin America accounts for about \$180 billion out of
total developing country infrastructure spending of about \$1.5 trillion.

...however the world is changing, the "era of concrete" has come to an end and the <u>era of services</u> has begun Graf.1 Graf.2

Quality of infrastructure

Figure 1.3
Quality of Infrastructure by Region, 2008 and 2018



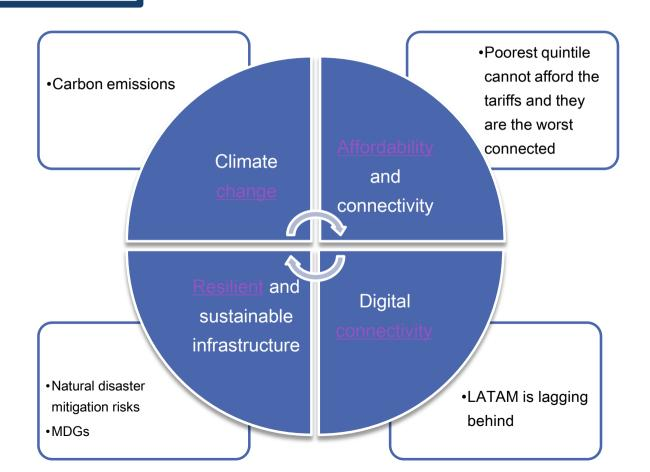
Evolution of Quality



Evolution of the Quality of Infrastructure Services in Latin America and the Caribbean, by Country, 2008 and 2018

	2008	2018	Percentage Change
Chile	5.01	4.73	-6%
Panama	4.24	4.70	11%
Ecuador	2.75	4.52	64%
Jamaica	3.76	4.17	11%
Mexico	3.45	4.07	18%
Honduras	3.40	3.59	6%
Uruguay	3.67	3.59	– 2%
Dominican Republic	3.39	3.55	5%
Nicaragua	2.45	3.51	43%
Guatemala	3.61	3.36	– 7%
El Salvador	4.56	3.30	–28 %
Argentina	3.10	3.25	5%
Brazil	2.69	3.14	17%
Colombia	2.83	3.11	10%
Costa Rica	2.40	3.09	29%
Peru	2.50	3.09	24%
Bolivia	2.06	3.01	46%
Paraguay	1.87	2.56	37%
Haiti		2.02	

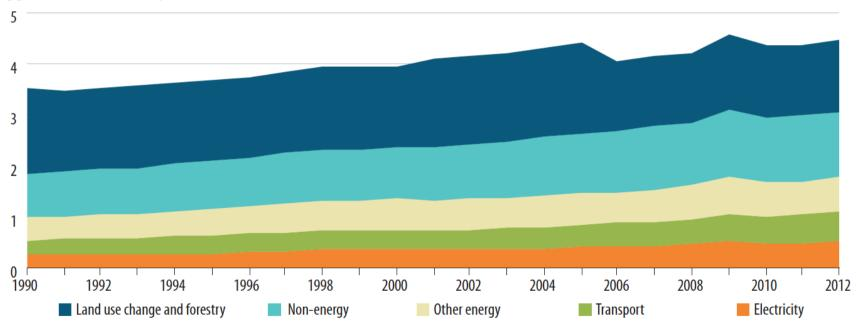
How is LATAM doing?



Climate change

FIGURE 34: Latin America's greenhouse gas emissions have been growing driven by energy-related emissions, 1990-2012

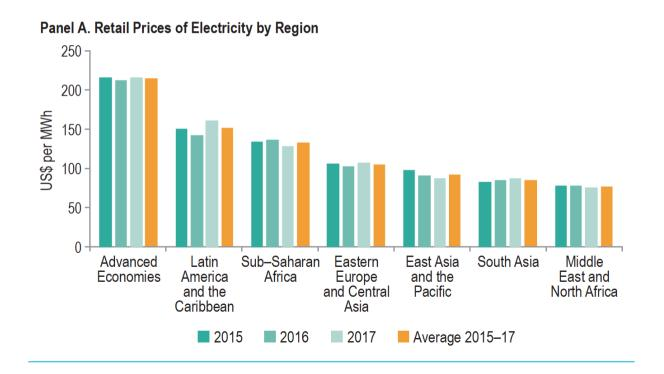
(gigatons of carbon dioxide equivalent, GtCO2e)



Source: WRI 2016.

Affordability

Figure 1.5
Prices of Electricity and Water by Region, 2015-17



Resilient infrastructure

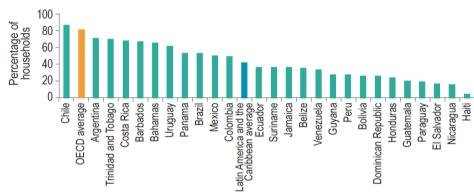


Digital connectivity

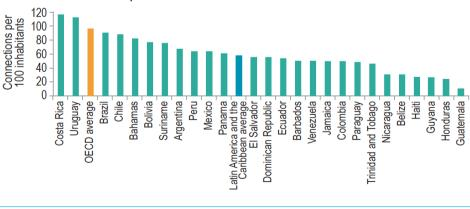


Access to Fixed and Mobile Communication Technologies, Latin America and the Caribbean vs. OECD, 2018





Panel B. Mobile broadband penetration



Wraping up ... we need to boost spending efficiency in infrastructure (quality)

